

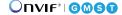
AXIS Q1800-LE License Plate Camera

For accuracy at high speeds

This purpose-tuned camera is preconfigured for accurate license plate reading 24/7 at speeds up to 250 km/h (155 mph) and distances up to 100 m (328 ft) – with minimal setup required. It's fully compatible with LPR software from leading third-party vendors. Built on the Axis open platform, it integrates seamlessly with most video management systems (VMS) and supports a wide range of third-party applications and analytics. Its robust design ensures reliable performance in extreme weather. With a built-in weathershield, it withstands wind forces up to 60 m/s (134 mph), ensuring durability in the toughest conditions.

- > LPR camera for 3rd party software
- > Purpose-tuned for license plate recognition
- > Capture license plates up to 250 km/h (155 mph)
- > Capture range of up to 100 m (328 ft)
- > Robust design withstands tough weather






AXIS Q1800-LE License Plate Camera

Camera			format, mirroring, text and image overlay, dynamic text and		
Image sensor	1/2.8" progressive scan RGB CMOS Pixel size 2.9 µm		image overlay, polygon privacy mask, target aperture Scene profiles: license plate		
Lens	Varifocal, 7–137 mm, F1.5–4.0 Horizontal field of view: 38°–2.3°	3 . 3	Axis Zipstream, Forensic WDR, Lightfinder 2.0, OptimizedIR		
	Vertical field of view: 38 –2.3	Audio	Automotic rein control		
	Minimum focus distance: 1.2 m (3.9 ft)	Audio features	Automatic gain control 10-band graphic equalizer for audio input		
	Remote zoom and focus, P-Iris control Thread for 62 mm filters, max filter thickness: 5 mm		Speaker pairing Spectrum visualizer ^b		
Day and night	Automatic IR-cut filter in day mode IR-pass filter 720 nm in night mode	Audio streaming	Two-way (half duplex)		
Minimum	Color: 0.06 lux at 50 IRE, F1.5	Audio input	Input through microphone pairing Input for external unbalanced microphone, optional 5 V		
Shutter speed	B/W: 0.01 lux at 50 IRE, F1.5 0 lux with IR illumination on 1080p @ 25/30 fps (WDR): 1/37000 s to 2 s		microphone power Digital input, optional 12 V ring power		
Shutter speed	1080p @ 25/30 fps: WDM; 1/37/00 \$ to 2 \$ 1080p @ 50/60 fps: 1/11500 \$ to 2 \$ 1080p @ 90 fps: 1/111000 \$ to 2 \$	Audio output	Unbalanced line input Output through speaker pairing		
Camera	Pan ±180°, tilt 0 to -90°, roll -90 to 270°	Audio encoding	24bit LPCM, AAC-LC 8/16/32/44.1/48 kHz, G.711 PCM 8 kHz,		
adjustment			G.726 ADPCM 8 kHz, Opus 8/16/48 kHz Configurable bit rate		
License Plate (Network			
Detection range	Night: 20-50 m (66-164 ft) Night detection range up to 100 m (328 ft) with optional accessory AXIS T90D20 IR-LED Illuminator	Network protocols	IPv4, IPv6 USGv6, ICMPv4/ICMPv6, HTTP, HTTPS ^C , HTTP/2, TLS ^C , QoS Layer 3 DiffServ, FTP, SFTP, CIFS/SMB, SMTP, mDNS (Bonjour), UPnP®, SMMP v1/v2c/v3 (MIB-II), DNS/DNSv6, DDNS, NTP, NTS, RTSP, RTP, SRTP/RTSPS, TCP, UDP, IGMPv1/v2/v3, RTCP, DHCPv4/v6, SSH, LLDP, CDP, MQTT v3.1.1, Secure syslog (RFC 3164/5424, UDP/TCP/TLS), Link-Local address (ZeroConf)		
IR illumination	OptimizedIR with power-efficient, long-life 850 nm IR LED's with adjustable angle of illumination and intensity. Range of reach				
	40 m (131 ft) in wide field of view and 50 m (164 ft) in full tele view, or more depending on the scene	System integration			
Vehicle speed	Up to 200 km/h (124 mph) with optional edge analytics Up to 250 km/h (155 mph) with server based analytics	Application Programming Interface	Open API for software integration, including VAPIX®, metadata and AXIS Camera Application Platform (ACAP); specifications at axis.com/developer-community.		
Coverage	Single lane with optional edge analytics Two lanes with server based analytics		One-click cloud connection ONVIF® Profile G, ONVIF® Profile M, ONVIF® Profile S, and ONVIF® Profile T, specifications at onvif.org		
Installation	Mounting height: Up to 10 m (33 ft) Distance from road: Up to 10 m (33 ft) Camera detects tilt and roll angle automatically Built-in licence plate capture assistant optimizes video settings based on mounting height, distance to vehicle, and expected vehicle speed	Video	Compatible with AXIS Camera Station Edge, AXIS Camera Station		
		management	Pro, AXIS Camera Station 5, and video management software		
		Onscreen controls	from Axis' partners available at axis.com/vms. Video streaming indicator		
System on chir	m on chip (SoC)		Day/night shift Image stabilization		
Model	ARTPEC-8		Defog Autofocus Privacy masks Wide dynamic range IR illumination		
Memory	2048 MB RAM, 8192 MB Flash				
Compute	Deep learning processing unit (DLPU)				
capabilities	, , , , , , ,		Media clip		
Video	(1000 10 10 10 10 10 10 10 10 10 10 10 10	Edge-to-edge	Microphone pairing		
Video compression	H.264 (MPEG-4 Part 10/AVC) Baseline, Main and High Profiles H.265 (MPEG-H Part 2/HEVC) Main Profile Motion JPEG		Radar pairing Speaker pairing		
Resolution	4:3: 1400x1050 to 160x120 1 6:9 1920x1080 to 320x180	Event conditions	Device status: above/below/within operating temperature, IP address blocked, IP address removed, live stream active, network lost, new IP address, ring power overcurrent protection, system		
Frame rate	With WDR: Up to 25/30 fps (50/60 Hz) in all resolutions No WDR: Up to 90 fps (50/60 Hz) in all resolutions		ready, within operating temperature Digital audio: digital signal contains Axis metadata, digital signal has invalid sample rate, digital signal missing, digital signal okay		
Video streaming	Up to 20 unique and configurable video streams ^a		Edge storage: recording ongoing, storage disruption, storage health issues detected 1/0: digital input is active, manual trigger, virtual input		
	Axis Zipstream technology in H.264 and H.265 Controllable frame rate and bandwidth				
	VBR/ABR/MBR H.264/H.265		MQTT: stateless		
	Low latency mode Video streaming indicator		Scheduled and recurring: schedule Video: average bitrate degradation, day-night mode, tampering		
Signal-to-noise ratio	>55 dB	Event actions	Day-night mode		
WDR	Forensic WDR: Up to 120 dB depending on scene		Defog I/O: toggle I/O once, toggle I/O while the rule is active Illumination: use lights, use lights while the rule is active Images: send images through FTP, HTTP, SFTP MOTT: publish Notification: HTTP, HTTPS, TCP and email Overlay text Recordings: SD card and network share SNMP traps: send, send while the rule is active Video clips: send video clips through FTP, HTTP, HTTP, SFTP WDR mode		
Noise reduction	Spatial filter (2D noise reduction) Temporal filter (3D noise reduction)				
lmage settings	Saturation, contrast, brightness, sharpness, white balance, day/night threshold, local contrast, tone mapping , exposure mode, exposure zones, defog, barrel distortion correction, compression, rotation: 0°, 90°, 180°, 270° including corridor				

Built-in installation aids	Pixel counter, remote zoom and focus, level grid, leveling assistant, traffic camera installation assistance		For repainting instructions, go to the product's support page. For information about the impact on warranty, go to axis.com/warranty-implication-when-repainting.	
Analytics Applications	Included AXIS Object Analytics, AXIS Scene Metadata, AXIS Speed Monitor,	Mounting	Mounting bracket with junction box holes (double-gang, single-gang, 4" square, and 4" octagon)	
	AXIS Video Motion Detection, active tampering alarm, audio detection Supported AXIS License Plate Verifier Support for AXIS Camera Application Platform enabling installation of third-party applications, see axis.com/acap	Power	3/4" (M25) conduit side entries Power over Ethernet (PoE) IEEE 802.3af/802.3at Type 1 Class 3, typical 12.6 W, max 12.95 W (no IR, no heaters) Power over Ethernet (PoE) IEEE 802.3at Type 2 Class 4, typical 12.6 W, max 25.5 W Power over Ethernet (PoE) IEEE 802.3bt Type 3 Class 6, typical 12.6 W, max 51 W Midspan 60 W, IEEE 802.3bt Type 3 Class 6 required for PoE out IEEE 802.3at Type 2 Class 4 (30 W) to a second device 10–28 V DC, typical 11 W, max 29 W 20–24 V AC, typical 11 VA, max 28 VA Features: power profiles, power meter	
AXIS Object Analytics	Object classes: humans, vehicles (types: cars, buses, trucks, bikes, other) Scenarios: line crossing, object in area, time in area, crossline counting, occupancy in area, motion in area, motion line crossing Up to 10 scenarios Other features: triggered objects visualized with trajectories, color-coded bounding boxes and tables Polygon include/exclude areas Perspective configuration ONVIF Motion Alarm event Object classes: humans, faces, vehicles (types: cars, buses,			
AXIS Scene		Connectors	Network: Shielded RJ45 10BASE-T/100BASE-TX/1000BASE-T PoE, RJ45 1000BASE-T PoE output to power an external PoE device I/O: 4-pin 2.5 mm terminal block for two configurable supervised inputs / digital outputs (12 V DC output, max. load 50 mA) Audio: 3.5 mm mic/line in	
Metadata	ks, bikes), license plates ect attributes: vehicle color, upper/lower clothing color,	Storage	Power: DC input Support for microSD/microSDHC/microSDXC card	
Approvals	confidence, position		Support for SD card encryption (AES-XTS-Plain64 256bit) Recording to network-attached storage (NAS) For SD card and NAS recommendations see axis.com	
	UL/cUL, BIS, UKCA, CE, KC, VCCI, RCM	Operating	Temperature: -40 °C to 60 °C (-40 °F to 140 °F)	
Supply chain EMC	TAA compliant CISPR 35, CISPR 32 Class A, EN 55035, EN 55032 Class A, EN 50121-4, EN 61000-3-2, EN 61000-3-3, EN 61000-6-1,	conditions	Maximum temperature according to NEMA TS 2 (2.2.7): 74 °C (165 °F) Humidity: 10–85% RH (condensing)	
	EN 61000-6-2 Australia/New Zealand: RCM AS/NZS CISPR 32 Class A Canada: ICES(A)/NMB(A)	Storage conditions	Temperature: -40 °C to 65 °C (-40 °F to 149 °F) Humidity: 5-95% RH (non-condensing)	
	Japan: VCCI Class A Korea: KS C 9835, KS C 9832 Class A USA: FCC Part 15 Subpart B Class A	Dimensions	For the overall product dimensions, see the dimension drawing in this datasheet. Effective Projected Area (EPA): 0.054 m² (0.58 ft²)	
	Railway: IEC 62236-4	Weight	3200 g (7.05 lb)	
Safety	CAN/CSA C22.2 No. 62368-1 ed. 3, IEC/EN/UL 62368-1 ed. 3, IEC/EN 62471 risk group exempt, IS 13252	Box content	connector guard, cable gaskets, owner authentication key ptional AXIS T8415 Wireless Installation Tool	
Environment	IEC 60068-2-1, IEC 60068-2-2, IEC 60068-2-6, IEC 60068-2-14, IEC 60068-2-27, IEC 60068-2-78, IEC/EN 60529 IP66, IEC/EN 62262 IK10 body, IK08 glass, NEMA 250 Type 4X, NEMA TS 2 (2.2.7-2.2.9)	Optional accessories		
Network	NIST SP500-267	System tools	AXIS Site Designer, AXIS Device Manager, product selector,	
Cybersecurity	ETSI EN 303 645, FIPS 140	,	accessory selector, lens calculator	
Cybersecurity			Available at axis.com	
Edge security	Software: Signed OS, brute force delay protection, digest authentication and OAuth 2.0 RFC6749 OpenID Authorization Code Flow for centralized ADFS account management, password protection Hardware: Axis Edge Vault cybersecurity platform TPM 2.0 (CC EAL4+, FIPS 140-2 Level 2), secure element (CC EAL 6+), system-on-chip security (TEE), Axis device ID, secure	Languages	English, German, French, Spanish, Italian, Russian, Simplified Chinese, Japanese, Korean, Portuguese, Polish, Traditional Chinese, Dutch, Czech, Swedish, Finnish, Turkish, Thai, Vietnamese	
		Warranty	5-year warranty, see axis.com/warranty	
		Part numbers	Available at axis.com/products/axis-q1800-le#part-numbers	
	keystore, signed video, secure boot, encrypted filesystem	Sustainability		
	(AES-XTS-Plain64 256bit) IEEE 802.1X (EAP-TLS, PEAP-MSCHAPv2) ^C , IEEE 802.1AE (MACsec PSK/EAP-TLS), IEEE 802.1AR, HTTPS/HSTS ^C , TLS v1.2/v1.3 ^C , Network Time Security (NTS), X.509 Certificate PKI, host-based firewall	Substance control	PVC free, BFR/CFR free in accordance with JEDEC/ECA Standard JS709 ROHS in accordance with EU ROHS Directive 2011/65/EU/ and 2015/863, and standard EN IEC 63000:2018 REACH in accordance with (EC) No 1907/2006. For SCIP UUID, see echa.europa.eu	
Documentation	AXIS OS Hardening Guide Axis Vulnerability Management Policy Axis Security Development Model AXIS OS Software Bill of Material (SBOM) To download documents, go to axis.com/support/cybersecurity/resources To read more about Axis cybersecurity support, go to axis.com/cybersecurity	Materials	Renewable carbon-based plastic content: 60% (recycled: 1%, bio-based: 59%) Screened for conflict minerals in accordance with OECD guidelines To read more about sustainability at Axis, go to axis.com/about-axis/sustainability	
General Casing	IP66 and NEMA 4X-rated IK10 impact-resistant aluminum enclosure with integrated dehumidifying membrane, IK08 impact-resistant glass front window Color: grey NCS S 5502-B, black NCS S 9000-N	a. We recommend of optimized user e. video stream can unicast transport.	axis.com/environmental-responsibility Axis Communications is a signatory of the UN Global Compact, read more at unglobalcompact.org a maximum of 3 unique video streams per camera or channel, for experience, network bandwidth, and storage utilization. A unique be served to many video clients in the network using multicast or to method via built-in stream reuse functionality. e with ACAP	
	IK10 impact-resistant aluminum enclosure with integrated dehumidifying membrane, IK08 impact-resistant glass front window	responsibility	Axis Communications is a signatory of the UN (read more at <i>unglobalcompact.org</i>	

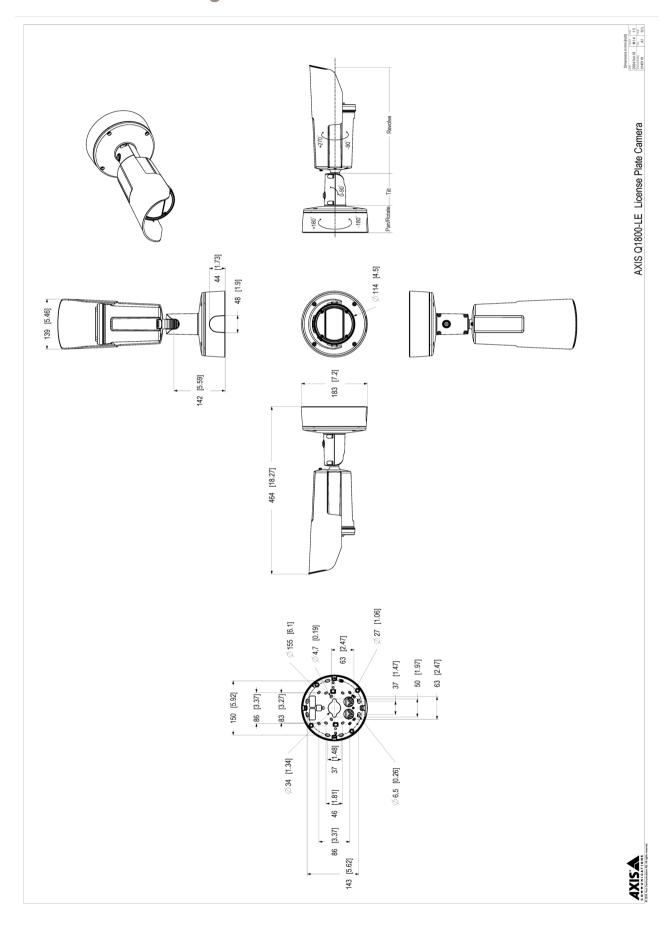


Detect, Observe, Recognize, Identify (DORI)

	DORI definition	Distance (wide)	Distance (tele)
Detect	25 px/m (8 px/ft)	96.7 m (317.18 ft)	1884.2 m (6180.18 ft)
Observe	63 px/m (19 px/ft)	38.4 m (125.95 ft)	747.7 m (2452.46 ft)
Recognize	125 px/m (38 px/ft)	19.3 m (63.30 ft)	376.8 m (1235.90 ft)
Identify	250 px/m (76 px/ft)	9.7 m (31.82 ft)	188.4 m (617.95 ft)

The DORI values are calculated using pixel densities for different use cases as recommended by the EN-62676-4 standard. The calculations use the center of the image as the reference point and consider lens distortion. The possibility to recognize or identify a person or object depends on factors such as object motion, video compression, lighting conditions, and camera focus. Use margins when planning. The pixel density varies across the image, and the calculated values can differ from the distances in the real world.

Dimension drawing



www.axis.com T10210837/EN/M3.2/2501

Highlighted capabilities

Axis Edge Vault

Axis Edge Vault is the hardware-based cybersecurity platform that safeguards the Axis device. It forms the foundation that all secure operations depend on and offer features to protect the device's identity, safeguard its integrity and protect sensitive information from unauthorized access. For instance, secure boot ensures that a device can boot only with signed OS, which prevents physical supply chain tampering. With signed OS, the device is also able to validate new device software before accepting to install it. And the secure keystore is the critical building-block for protecting cryptographic information used for secure communication (IEEE 802.1X, HTTPS, Axis device ID, access control keys etc.) against malicious extraction in the event of a security breach. The secure keystore and secure connections are provided through a Common Criteria or FIPS 140 certified hardware-based cryptographic computing module.

Furthermore, signed video ensures that video evidence can be verified as untampered. Each camera uses its unique video signing key, which is securely stored in the secure keystore, to add a signature into the video stream allowing video to be traced back to the Axis camera from where it originated.

To read more about Axis Edge Vault, go to axis.com/solutions/edge-vault.

Electronic image stabilization

Electronic image stabilization (EIS) provides smooth video in situations where a camera is subject to vibrations. Built-in gyroscopic sensors continuously detect the camera's movements and vibrations, and they automatically adjust the frame to ensure you always capture the details you need. Electronic image stabilization relies on different algorithms for modeling camera motion, which are used to correct the images.

Forensic WDR

Axis cameras with wide dynamic range (WDR) technology make the difference between seeing important forensic de-

tails clearly and seeing nothing but a blur in challenging light conditions. The difference between the darkest and the brightest spots can spell trouble for image usability and clarity. Forensic WDR effectively reduces visible noise and artifacts to deliver video tuned for maximal forensic usability.

Lightfinder

The Axis Lightfinder technology delivers high-resolution, full-color video with a minimum of motion blur even in near darkness. Because it strips away noise, Lightfinder makes dark areas in a scene visible and captures details in very low light. Cameras with Lightfinder discern color in low light better than the human eye. In surveillance, color may be the critical factor to identify a person, an object, or a vehicle.

OptimizedIR

Axis OptimizedIR provides a unique and powerful combination of camera intelligence and sophisticated LED technology, resulting in our most advanced camera-integrated IR solutions for complete darkness. In our pan-tilt-zoom (PTZ) cameras with OptimizedIR, the IR beam automatically adapts and becomes wider or narrower as the camera zooms in and out to make sure that the entire field of view is always evenly illuminated.

Zipstream

The Axis Zipstream technology preserves all the important forensic in the video stream while lowering bandwidth and storage requirements by an average of 50%. Zipstream also includes three intelligent algorithms, which ensure that relevant forensic information is identified, recorded, and sent in full resolution and frame rate.

For more information, see axis.com/glossary

